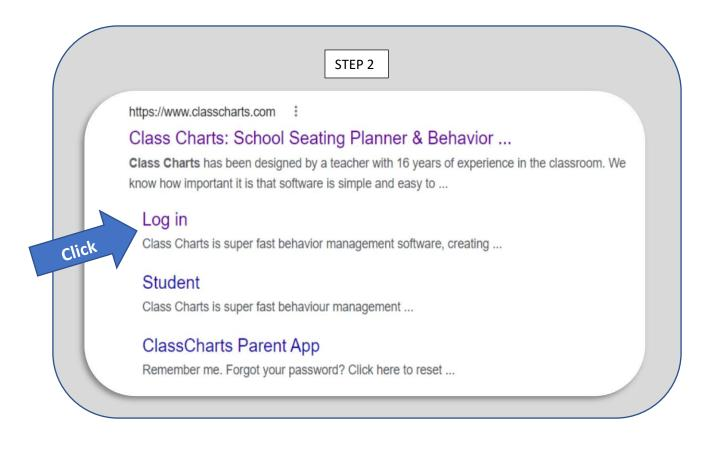
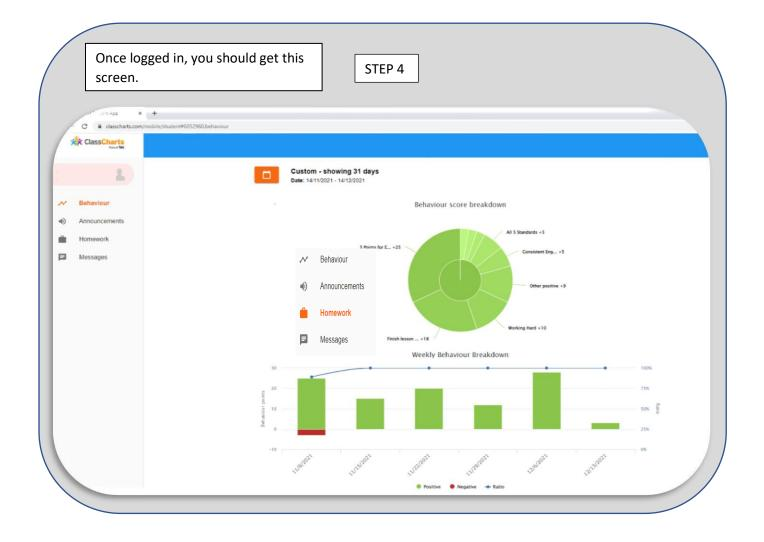
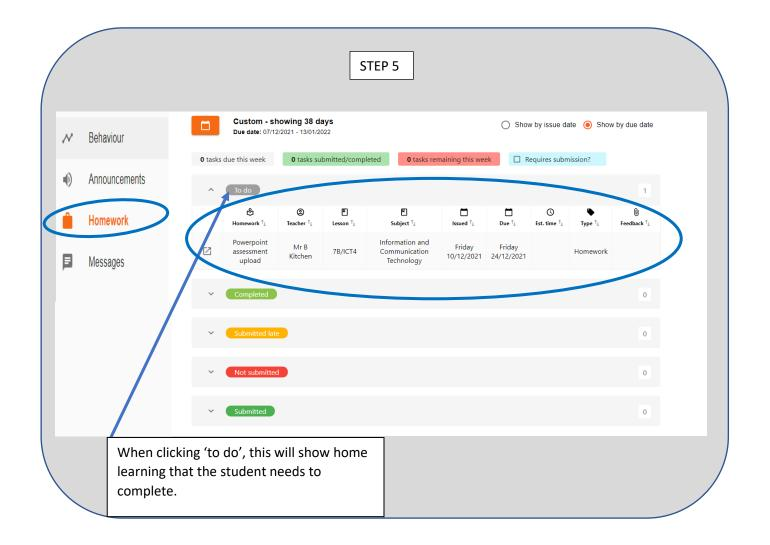
How to access school emails?

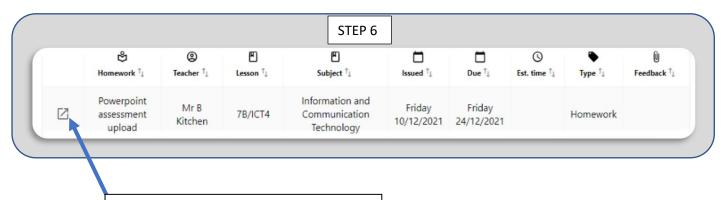
	(2	Type 'class charts' into google (chrome if possible but any browser will suffice)
0	Class charts	<u>_</u>		5	J.
	Microsoft Of	Arbor MIS	Web Store	+ Add shortcut	



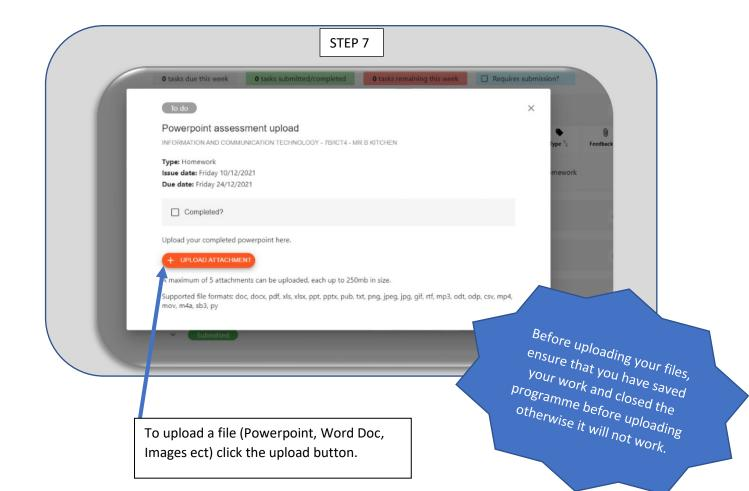
ter pupil dbes	rucis						STEP	3					
Enter pupil code Enter pupil code (This should be so (This should be not in student plan in student ent and then ent	Date	'n	1										
Enter pupil Lues Enter pupil Lues (This should be so (This should be (This should be in student plan in student plan and then ent	rth												
and of t		Те	ache	r			Pare	ent		Student			
				-									
		ipil co	da								R		
	DII												
	Pu		de								Cerr Cerr		
		-									64		
(Date o	ofbirt	h:										Y
	Date o	of birt	h: irth									click	ĸ
	Date o	of birt	h: irth	embe	r- 2	:006 ~	•		Log	gin		click	к
	Date o	of birt	h: irth Dece				► Sat		Log	gin		click	K
	Date o	of birt e of b	h: irth Dece				,	enter the c					K
	Date of Date	of birt e of b A Mon	h: irth Dece Tue	Wed	Thu	Fri	Sat	enter the c					K
	Date of Date	of birt e of b Mon 27	h: irth Dece Tue 28	Wed 29	Thu 30	Fri 1	Sat 2	5					K
	Date of Date	Mon 27 4	h: irth Dece 28 5	Wed 29 6	Thu 30 7	Fri 1 8	Sat 2 9	enter the c					K







Click the arrow for more information about the home learning tasks.



	STEP 8			
Open				<u> </u>
← → ~ ↑ <mark> </mark>	-2021 > Year 7 science	~ Č	Search Year 7 science	Q
Organise 🔻 New folder			•== •	
Lesson 1 ^ Name	^	Status	Date modified	Туре
📙 Lesson 2 😰 Anir	mal and Plant Cells PowerPoint	S	07/10/2020 08:21	Microsoft Por
Logins and Adm				
 OneDrive - Red Kr 				
This PC	7 science cover	~	All Files	>
This PC	7 science cover	~	All Files	~
This PC Network	7 science cover	~	All Files Open	~ Cancel
This PC Network	7 science cover	~		~
This PC		~		~
This PC Network	le and	~		~

STEP 9	
To do	X
Powerpoint assessment upload INFORMATION AND COMMUNICATION TECHNOLOGY - 7B/ICT4 - MR B KITCHEN	
Type: Homework Issue date: Friday 10/12/2021 Due date: Friday 24/12/2021	
Completed?	
Upload your completed powerpoint here.	
My attachments	
+ UPLOAD ATTACHMENT A maximum of 5 attachments can be uploaded, each up to 250mb in size.	
Supported file formats: doc, docx, pdf, xls, xlsx, ppt, pptx, pub; xt, png, jpeg, jpg, gif, rtf, mp3, odt, odp, csv, mp4, mov, m4a, sb3, py	
Click Complete to add to the completed folder. This shows that the file has	been successfully uploaded